



EFFECTIVE TREATMENT BEGINS AT THE INTAKE

YOU HAVE **BETTER WATER** THAN YOU THINK

ARE YOU LIMITED TO ONLY A COUPLE OPTIONS FOR WITHDRAWAL DEPTH SELECTION?

IS YOUR TOP INTAKE GATE ABOVE THE NORMAL WORKING LEVEL?

DO YOU HAVE T&O PROBLEMS OR HIGH FE/MN?

IS YOUR RESERVOIR SHALLOW?

DO YOU KNOW WHERE YOUR BEST WATER IS?

MONITOR TO KNOW USING PAMS

Ixom's exclusive comprehensive water quality monitoring system providing continuous whole profile monitoring of up to nine water quality parameters including DO, pH, Turbidity, Chlorophyll a, Blue-Green Algae, Temperature, ORP, Conductivity, Depth. All-Level Grab sampling (i.e. Fe, Mn, Alkalinity, TOC, etc).



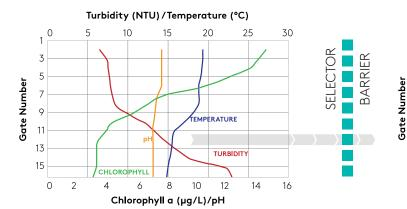




SELECT BEFORE YOU ACCEPT

NARROW SLICE

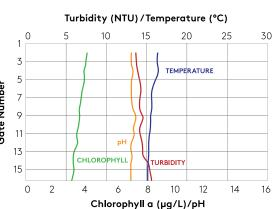
5-10% of the total depth profile is selected and isolated for withdrawal and treatment



POOL RAW WATER

UNIFORM WITHDRAWAL

<5% concentration gradient over the entire profile within the water quality barrier



PREFERRED RAW WATER

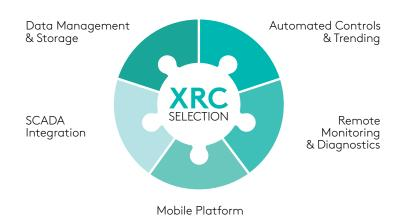
RESULTING IN REDUCED CHEMICAL COSTS OF 50% OR MORE







DATA ANALYTICS + ALGORITHM BASED CONTROLS



SECURE MOBILE CONNECTIVITY • GRAPHIC VISUALIZATION

DYNAMIC DIAGNOSTICS • POWERFUL LOCAL INTERFACE

REAL TIME PROFILE INTELLIGENCE

Visit us as **ixominnovations.com** and **ixom.com** for more.







UNITED STATES

8150 S. AKRON STREET SUITE 401 CENTENNIAL, COLORADO 80112 PHONE: 877-414-6439

AUSTRALIA

1 NICHOLSON STREET EAST MELBOURNE VICTORIA AUSTRALIA 3002 PHONE: +61 3 9665 7111



IXOMINNOVATIONS.COM

INNOVATIONS@IXOM.COM | IXOM.COM